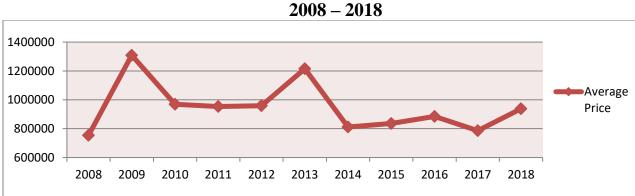
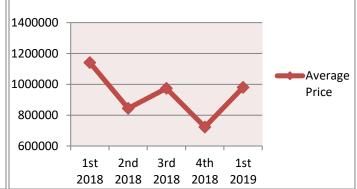
## **Vanderbilt**

# All Condominium Sales January 2008 – March 2019

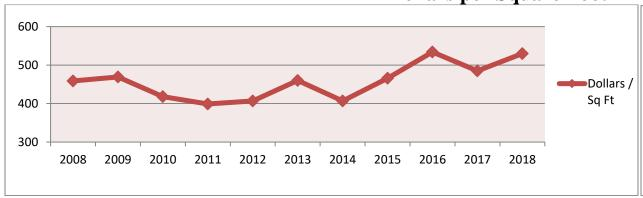
## **Average Price**

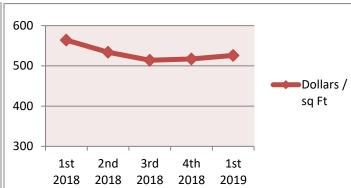


#### **Last 5 Quarters**



## **Dollars per Square Foot**





#### **Number of Condominium Sold**

