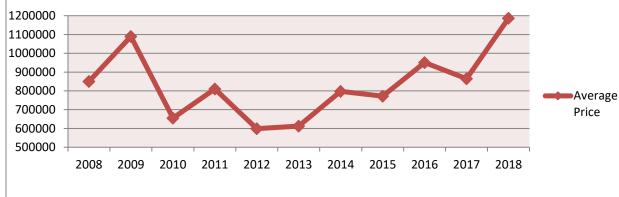
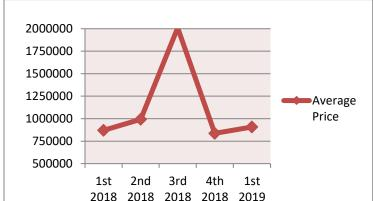
## **Grey Oaks**

## **Condominiums** January 2008 - March 2019 **Average Price**

2008 - 2018

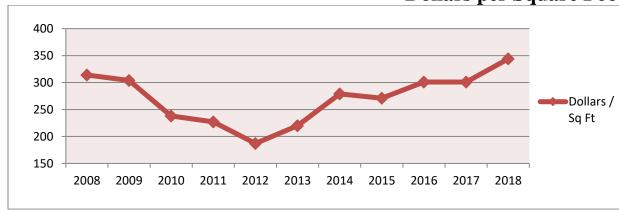


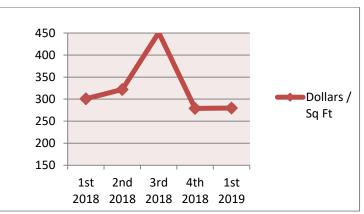




**Last 5 Quarters** 

**Dollars per Square Foot** 





## **Number of Condominiums Sold**

